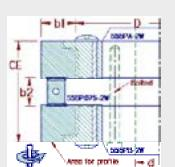
# ENTRY& INTERIOR DOORS





SOLID CARBIDE SPIRALS ENTRY & INTERIOR DOOR TOOLING







Assembly can be run on Shaper, Moulder, or CNC router. Multi-profile system allows assortment of profiles to be run on one set of tooling.

D	d	b1	b2	CE
110mm (4.33")	1.25"	22mm (.787")	6.35mm (1/4"), 9.5mm (3/8") 12.7mm (1/2"), 19.05mm (3/4")	67mm (2.63") to 54mm (2.13")

Can be Rebored up to 40mm



<u>OPTIONAL TOOLHO</u>	<u>LDERS</u>
SPINDLE	PART
HSK63F	PRC-HSK63F-12580
HSK80W	PRC-HSK80W-40080

# STILE INTERIOR DOOR ASSEMBLY

Assembly can be run on Shaper or CNC router. Multi-profile system allows assortment of profiles to be run on one set of tooling.

D	d	<b>b1</b>	b2	CE
110mm (4.33")	1.25"	22mm (.787")	6.35mm (1/4"), 9.5mm (3/8") 12.7mm (1/2"), 19.05mm (3/4")	67mm (2.63") to 54mm (2.13")



550CPA-28

555CP075-2W

 $\neg d$ 

Areo Avoil bie to Profile.

Available for profile ⊨ d

OPTIONAL TOOLHOLDERS			
SPINDLE	PART		
HSK63F	PRC-HSK63F-12580		

# **RAIL ASSEMBLY COMPONENTS**

## **MULTI-PROFILE CUTTERHEADS**

PART	D	d	b	CE	
555P.A-2W	<b>11</b> 0mm (4.33")	1.25"	22mm (.787")	25mm (.984")	
555P.B-2W	110mm (4.33")	1.25"	22mm (.787")	25mm (.984")	
Can be rebored up to 40mm					

## **GROOVE CUTTERS**

PART	D	d	CE	Z
555P.025-2W■	148.1mm (5.830")	1.25"	6.35mm (.250")	2
555P.038-2W	148.1mm (5.830")	1.25"	9.5mm (.375")	2+2+2
555P.050-2W	148.1mm (5.830")	1.25"	12.7mm (.500")	2+2+2
555P.075-2W	148.1mm (5.830")	1.25"	19.05mm (.750")	2+2+2

Can be rebored up to 40mm
■ PCD

## **FOR GLASS DOORS**

PART	D	d	CE	Z
555P.150-2W	148.1mm (5.830")	1.25"	40mm (1.57")	2+2

Can be rebored up to 40mm

## STYLE ASSEMBLY COMPONENTS

## **MULTI-PROFILE CUTTERHEADS**

PART	D	d	CE	Z
555CP.A-2W	110mm (4.33")	1.25"	25.4mm (.964")	2
555CP.B-2W	110mm (4.33")	1.25"	25.4mm (.964")	2

Can be rebored up to 40mm

## **CENTER CUTTERS**

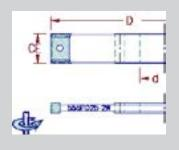
PART	D	d	CE	z	with/avec
555CP.038-2W	110mm (4.33")	1.25"	12mm (.472")	2	555P.025-2W 555P.037-2W
555CP.075-2W	110mm (4.33")	1.25"	25mm (.984")	2	555P.050-2W 555P.075-2W

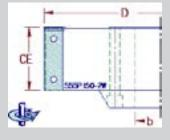
Can be re-bored up to 40mm


#### **FOR GLASS DOORS**

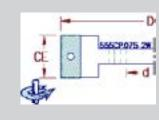
555CP.150-2W 110mm (4.33") 1.25" 40mm (1.57") 2	PART	D	d	CE	z
	555CP.150-2W	110mm (4.33")	1.25"	40mm (1.57")	2

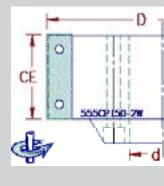
Can be re-bored up to 40mm







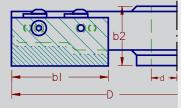






# RAISED PANEL CUTTERHEAD

Assembly can be run on Shaper or CNC router. Multi-profile system allows assortment of profiles to be run on one set of tooling.



PART	D	d	<b>b1</b>	b2
555RP-205.060.3W.RH	205mm (8.07")	1.25"	60mm (2.36")	36.75mm (1.447")
555RP-205.060.3W.LH	205mm (8.07")	1.25"	60mm (2.36")	36.75mm (1.447")



OPTIONAL TOOLHOLDERS		
SPINDLE	PART	
HSK63F	PRC-HSK63F-12580	

CDN ■ 405 Sheldon Drive Cambridge, ON N1T 2B7

USA ■ 6391 Walmore Road Niagara Falls NY 14304

